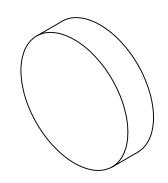
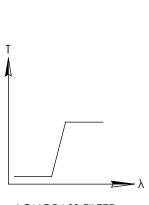
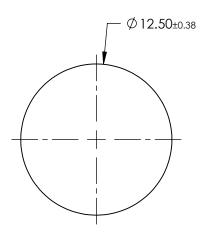
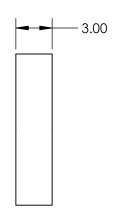
## FOR INFORMATION ONLY: DO NOT MANUFACTURE PARTS TO THIS DRAWING









LONGPASS	FILTER

SPECIFICATIONS SUBJECT TO CHANGE WITHOUT NOTICE DIMENSIONS ARE FOR REFERENCE ONLY

REV. A	VALUE
SHAPE	PLANO
SPECTRAL TRANSMITTANCE $t_{\rm ip}(\%)$	93
PASSBAND LIMIT 1 $\lambda_{p1}$ (nm)	480
CUT-OFF POSITION $\lambda_c$ (nm)	400±6
STOPBAND LIMIT $\lambda_s$ (nm)	340
WAVELENGTH	VIS
BEVEL	PROTECTIVE AS NEEDED

				Edmund Option	S®
THIRD ANGLE PROJECTION		TITLE	Ø12.5mm, SCHOTT GG-400 LONGPASS	FILTER	
	ALL DIMS IN	mm	DWG NO	46422	SHEET 1 OF 1