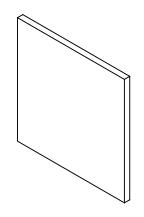
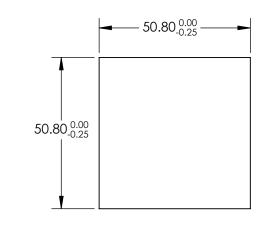
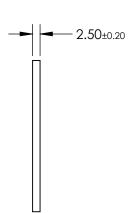
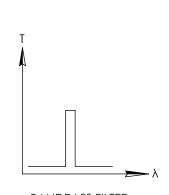
FOR INFORMATION ONLY: DO NOT MANUFACTURE PARTS TO THIS DRAWING









BANDPASS FILTER

SPECIFICATIONS SUBJECT TO CHANGE WITHOUT NOTICE DIMENSIONS ARE FOR REFERENCE ONLY

SHAPE	VALUE PLANO				Edmund Option	C®
CENTER WAVELENGTH	370					,5°
FULL WIDTH HALF MAX (FWHM)	100		1		LIOVA P. 270 (LIV V/IC) FO Orang Courage C	`alarad
SURFACE QUALITY	60-40	THIRD ANGLE _ PROJECTION	THIRD ANGLE PROJECTION		HOYA B-370 (UV-VIS) 50.8mm Square, Colore Glass Bandpass Filter	olorea
COATING TYPE	Uncoated		<u> </u>			CLIEFT
BEVEL	PROTECTIVE AS NEEDED	ALL DIMS IN	mm	DWG NO	48639	SHEET 1 OF 1