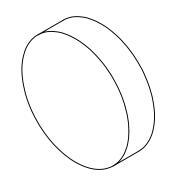
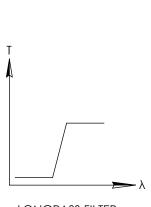
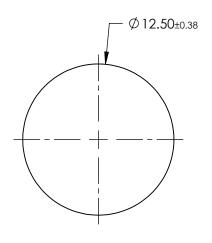
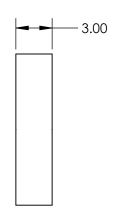
FOR INFORMATION ONLY: DO NOT MANUFACTURE PARTS TO THIS DRAWING









LONGPASS	HLIER

SPECIFICATIONS SUBJECT TO CHANGE WITHOUT NOTICE DIMENSIONS ARE FOR REFERENCE ONLY

REV. A	VALUE
SHAPE	PLANO
SPECTRAL TRANSMITTANCE † _{ip} (%)	92
PASSBAND LIMIT 1 λ_{p1} (nm)	560
CUT-OFF POSITION λ_c (nm)	495±6
STOPBAND LIMIT λ_s (nm)	430
WAVELENGTH	VIS
BEVEL	PROTECTIVE AS NEEDED

THIRD ANGLE _ PROJECTION	ϕ	TITLE	Ø12.5mm, SCHOTT GG-495 LONGPASS	FILTER
ALL DIMS IN	mm	DWG NO	54652	SHEET 1 OF 1