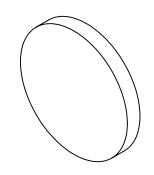
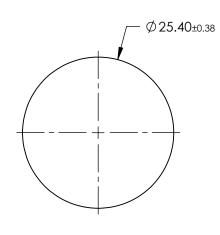
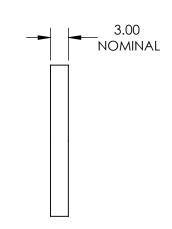
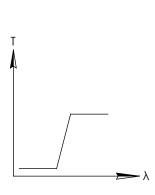
## FOR INFORMATION ONLY: DO NOT MANUFACTURE PARTS TO THIS DRAWING









LONGPASS FILTER

SPECIFICATIONS SUBJECT TO CHANGE WITHOUT NOTICE
DIMENSIONS ARE FOR REFERENCE ONLY

REV. 001	\$1	\$2	
SHAPE	PLANO	PLANO	
SPECTRAL TRANSMITTANCE t <sub>ip</sub> (%)	94	94	
PASSBAND LIMIT 1 λ <sub>p1</sub> (nm)	720	720	
CUT-OFF POSITION $\lambda_c$ (nm)	645±7	645±7	
STOPBAND LIMIT λ <sub>s</sub> (nm)	560	560	
WAVELENGTH	VIS	VIS	
BEVEL	PROTECTIVE AS NEEDED	PROTECTIVE AS NEEDED	

_		e	<b>Edmund Optic</b>	S®
THIRD ANGLE PROJECTION		TITLE	Ø25.4mm, SCHOTT RG-645 LONGPASS	FILTER
ALL DIMS IN	mm	DWG NO	64513	SHEET 1 OF 1